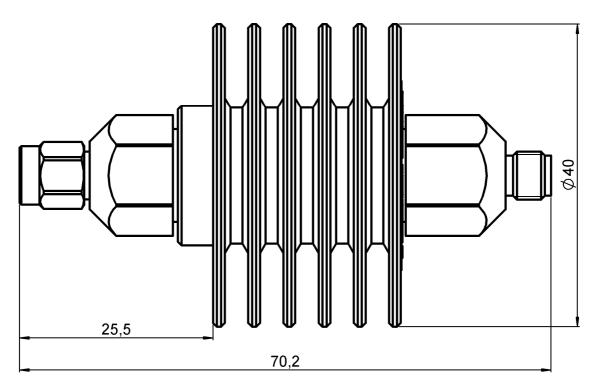
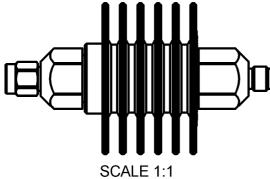

SMA ATTENUATOR 20 DB 8 GHZ 10W

R416.120.000

Series: ATTENUATOR







All dimensions are in mm.



COMPONENTS	MATERIALS	PLATING(μm)
BODY MALE CENTER CONTACT FEMALE CENTER CONTACT OUTER CONTACT INSULATOR GASKET SUBSTRATE RESISTOR OTHERS PARTS	STAINLESS STEEL BERYLLIUM COPPER BERYLLIUM COPPER PTFE SILICONE RUBBER ALUMINIUM NITRIDE THIN FILM ALUMINIUM	PASSIVATION GOLD 2.5 OVER NICKEL 2.5 GOLD 2.5 OVER NICKEL 2 BLACK ANODIZATION

Issue: 0840 A

In the effort to improve our products, we reserve the right to make changes judged to be necessary.



SMA ATTENUATOR 20 DB 8 GHZ 10W

R416.120.000

Series : ATTENUATOR

ELECTRICAL CHARACTERISTICS

Frequency (GHz)	DC - 4	4 - 8	8 - 18
V.S.W.R (≤)	1.20	1.30	1.40
Deviation(±dB)	0.50	0.50	0.50

DC - 18	GHz
50	Ω
20	dB
300	W
10	W (Free Air Cooled)
	W (Conduction Cooled)
	50 20

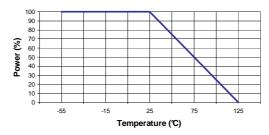
MECHANICAL CHARACTERISTICS

Connectors	SMA	Male Female	MIL-C 39012
Weight	84,8600 g		

ENVIRONMENTAL CHARACTERISTICS

Operating temperature range	-55 /+125 °C
Storage temperature range	-55 /+125 °C

Power derating Versus temperature



SPECIFICATION

OTHER CHARACTERISTICS

